# Sempre-

.

•

•

CleanStart ©

Sempre-

10010



Leary presents the new Sempre-*i* cold glue valve which is electronically powered to offer the highest range of glue viscosities while continuing to deliver better than ±1 mm accuracy. At only 19.8 mm wide, the slim profile makes it the ideal choice for all your gluing needs. Ensure an optimal glue pattern with clean starts/stops and increased precision for small dot application.

The Sempre-*i* evolves the glue application process by offering enhanced automation technologies. Predictive Maintenance Intelligence integrates the valve cycle counts to inform operators when to perform routine maintenance. Viewable through Monet software, these alerts ensure the highest levels of valve usability and unparalleled longevity up to one billion cycles. In production terms, that is equivalent to many trouble-free years of typical folding carton production.\*

Decrease downtime and improve operator safety while delivering a saleable first carton through the gluer even after a long machine stop. CleanStart technology utilizes an automatically activated cover for the nozzle tip when production is stopped. This feature removes the human element of valve upkeep and automates nozzle tip cleaning, promoting efficiency and safety.

The Sempre-*i* contains unique technology that reduces the dependency on operators to deliver a more automated gluing process - decreasing downtime and improving production output.

## **Precision Performance**

- Slim 19.8 mm wide valve body profile
- Glue viscosity range 0.3 to 4 Pa·s (300 to 4,000 cps)
- Optimized flow for reduced stress on the adhesive

### **Enhanced Automation**

- Decrease product and time wasted at machine start up
- Improve operator safety with CleanStart automatic valve tip cover
- Inline purge button on cable for improved operator safety

## Repeatability

- 1 billion cycle durability rating
- Integrated Valve ID chip for Predictive Maintenance Intelligence
- Built-in LED for simplified diagnostics

## **INLINE PURGE**



I FD.

## PREDICTIVE MAINTENANCE INTELLIGENCE



Maintain precise valve functionality with an automated solution which notifies operators when to perform valve component maintenance. Detailed cycle information is stored and is easily accessible from the Monet operator screen. Alerts with customizable set points appear as pop-up windows, offering accurate and timely warnings to perform cleaning or replacing valve components and even valve rebuilds.

Incorporate predictive maintenance with the CXU-110 Pump & GRU's cycle count to ensure overall effectiveness of all glue application components.


# **CLEANSTART TECHNOLOGY**



Operators no longer have to wipe the nozzle before restarting production, even if the gluer has been down overnight. This promotes safety and eliminates the need to

enter the machine area.

The inline remote purge button improves operator safety as it is located on the cable 58 cm (23 in) away from the valve. This location is away from moving belts or machinery instead of being on the valve itself. The distance still offers the convenience of being located close enough to each valve while being much safer for operators. Easy diagnostics with the built-in



CleanStart technology simplifies necessary valve maintenance and increases carton productivity. A tip cover is automatically activated to seal the nozzle when production is stopped for any reason. The tip cover is airtight and prevents the adhesive from drying on the tip.

## **PHYSICAL CHARACTERISTICS**

#### **POWER REQUIREMENTS**

- Spike: 48 VDC
- Hold: 6VDC
- Power: 8 A Max, 6 W Hold

#### **ADHESIVES**

- Adhesive viscosity range:
- 0.3 4 Pa·s (300 4,000 cps)
- Typical viscosity for optimum performance: 0.5 - 1.2 Pa·s (500 - 1,200 cps)

#### **NOZZLE SIZES**

- .20 mm
- .30 mm
- .40 mm\*
- .50 mm
- .60 mm
- .70 mm
- .80 mm
- .90mm
- 1.0 mm

\*Included nozzle size, other sizes optional

#### REQUIREMENTS


- Compatible with the MaQ+ and Array controllers (rev 20 and higher)
- Inline purge (option)
- MaQ+, Array or LinQ controller required
  Predictive Maintenace Intelligence (option)
- \*LinQ controller required
- CleanStart module (option)
  - Monet V 2.12
  - Air supply

#### **INCLUDED COMPONENTS**

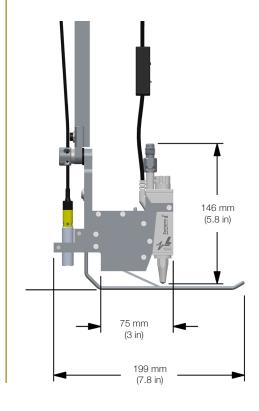
- Sempre-*i* cold glue valve
- Rubber or stainless steel glue hose (based on selection)
- Trigger sensor
- Bracketry

#### **OPTIONS**

- Pivoting or rigid mounting
- Glue detection sensor (iTac or UV40)
- Extended length cables
- Inline Purge
- Predictive Maintenance Intelligence
- CleanStart module









# whleary.com

sales.us@whleary.com | US: +1 (708) 444-4900

#### GLUING • QUALITY • DATA